



### AGS4200H

Hydrogen Pressure Transmitter

#### FEATURES

- Compatible for use within Hydrogen based environment
- Silicon-on-Sapphire sensor technology for outstanding performance
- Pressure ranges to 1,500 bar
- Specialist high strength titanium alloy sensor
- Excellent corrosion resistance
- High resistance to overpressure and pressure transients
- ATEX/IECEx option available (includes M1 for mining applications)
- DNV-GL certification available













Materials used in the manufacture of the Hydrogen range have been tested based on ISO 11114-2:2017 in accordance to the European Regulations EC 79/2009 and EU 406/2010 to determine an "embrittlement index" of the material when placed in a saturated environment over an extended period of time.

Results have provided a Pass rating to the compatibility of the specialist Titanium Alloy of the range against Hydrogen.

### SPECIFICATIONS

The GENSPEC AGS4200H series of Hydrogen compatible pressure transmitters, with state-of-the-art SOS sensor technology, offers a highly accurate and durable sensor capable of withstanding over pressure levels of up to twice the stated pressure range (dependent on the pressure range). Combination ATEX and DNV-GL marine certification is also available.

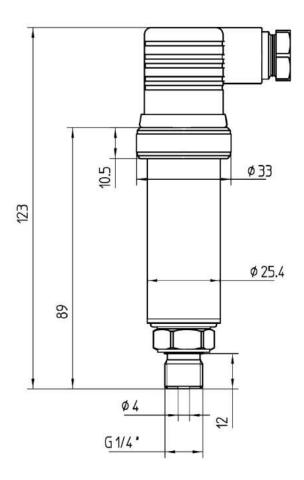
### Typical applications include:

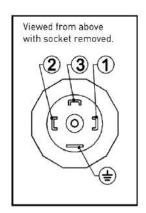
- Hydrogen storage
- Hydrogen production
- Marine propulsion

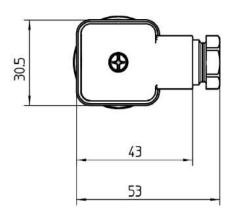




# DIMENSIONS (in mm)







## **ELECTRICAL CONNECTIONS**

	mA	VDC	
PIN No.	2 wire	3 wire	4 wire
1	+supply	common	-supply
2	4-20mA	+supply	+supply
3	N/C	+output	+output
+	to case	to case	-output



#### HYDROGEN COMPATIBILITY AND SILICON-ON-SAPPHIRE

The hydrogen pressure transmitters are made from a special titanium alloy for the measuring cell and a titanium block for the wetted parts. The high-pressure measuring cells from 1,000 bar are manufactured seamlessly so that no weak points can occur. This is particularly important for use with hydrogen due to the embrittling properties of the medium.

The combination of titanium probes with SOS sensors enables the construction of a long-term stable sensor with high accuracy. The measurement ranges for this product are up to 1,500 bar, making this transmitter the preferred choice for use on hydrogen storage tanks and pipelines, but we also offer the same technology for low pressure and vacuum measurement applications. The unique siliconon-sapphire sensor technology offers outstanding performance and excellent stability over a wide tem-

perature range. The advanced sensor design consists of a piezoresistive silicon strain gauge circuit epitaxially grown on the surface of a sapphire diaphragm to form a single crystal structure. The sapphire sensor element is then molecularly bonded to a titanium alloy sub-membrane. This allows the sensor to withstand higher overpressures and provides excellent corrosion resistance. The sensor has virtually no hysteresis and excellent long-term stability. Thanks to the excellent insulating properties of the sapphire substrate, the sensor can be operated over a very wide temperature range without any loss of performance.

Each hydrogen-approved unit also includes a certificate of conformity confirming hydrogen compatibility.

#### OPTIONAL APPROVALS





**Hazardous Area:** ATEX and IECEx approval for explosion protection; flammable gases (zone 0), dusts (zone 20) and mining areas (group I M1).



**Marine:** DNV-GL marine approvals for marine use has been developed for shipping systems such as marine engines, cargo storage tanks, fuel gauging, fresh water storage, wastewater management, heating, cooling and ballast tank control.



# TECHNICAL DATA

Туре	AGS4200H	AGS4201H	AGS4202H / AGS4212H	AGS4203 / AGS4213H					
Sensor Technology:	Silicon-on-Sapphire (SOS)								
Output Signal:	4-20 mA (2 wire)	0-10 mV/V (4 wire)	0-5 V (4 or 3 wire)	0-10 V (4 or 3 wire)					
Supply Voltage:	10-36 VDC	10 VDC (5-15 V)	13-30 VDC	13-30 VDC					
Pressure Reference:		Gauge							
Protection of Supply Voltage:	Protected against supply voltage reversal up to 50 V (amplified versions)								
Standard Pressure Ranges (bar):	0-1 bar Vac; $0-0.5$ bar; $0-1$ bar; $0-2.5$ bar; $0-6$ bar; $0-10$ bar; $0-16$ bar; $0-25$ bar; $0-100$ bar; $0-250$ bar; $0-400$ bar; $0-600$ bar; $0-1,000$ bar; $0-1,500$ bar (other ranges available)								
Standard Pressure Ranges (psi):	0-30 in Hg; 0-7.5 psi; 0-15 psi; 0-30 psi; 0-100 psi; 0-150 psi; 0-200 psi; 0-300 psi; 0-1,500 psi; 0-3,000 psi; 0-6,000 psi; 0-8,700 psi; 0-15,000 psi; 0-20,000 psi (other ranges available)								
Overpressure Safety:	4x for 0.5 bar range	; 2x for ranges -1 bar to 600	bar; 1.5x for 1,000 bar range; 1.	1x for 1,500 bar range					
Load Driving Capacity:	$4$ – 20 mA: RL < [UB - 10 V] / 20 mA (e.g. with supply voltage (UB) of 36 V, max. load (RL) is 1300 $\Omega$ ) 10 mV/V: n/a; 0 – 5 V: max. load RL > 5 K $\Omega$ ; 0 – 10 V: max. load RL > 10 K $\Omega$								
Accuracy NLHR:	$\leq$ $\pm 0.25$ % of span BFSL (Optional higher accuracy version of $\leq$ $\pm 0.1$ % of span BFSL available)								
Zero Offset and Span Tolerance:	$\pm 0.5$ %FS at room temperature (GS4201: $\pm 1$ mV); $\pm 5$ %FS (approx.) adjustment with easy access trimming potentiometers on amplified versions only								
Operating Temperatures:	<b>Ambient</b> : 40 °C to +85 °C (-40 °F to +185 °F) <b>Media</b> : -50 °C to +125 °C (-58 °F to +257 °F)								
Storage Temperature:	+5 $^{\circ}$ C to +40 $^{\circ}$ C (+41 $^{\circ}$ F to +104 $^{\circ}$ F) Recommended Best Practice								
Temperature Effects:	±1.5 %FS total error	band for -20 °C to +70 °C. Ty	pical thermal zero and span coe	fficients ±0.015 %FS /°C					
ATEX/IECEx Approval Option (4-20 mA version only):	Ex II 1 G Ex ia IIC T4 Ga (zone 0) Ex II 1 D Ex ia IIIC T135°C Da (zone 20) Ex I M 1 Ex ia I Ma (group 1 M1)	n/a	n/a	n/a					
ATEX/IECEx Safety Values:	Ui = 28 V Ii = 119 mA Pi = 0.65 W Li = 0.1 μΗ Ci = 74 nF Temperature Range = -20 °C to +70 °C Max. cable length = 45 m	n/a	n/a	n/a					
DNV-GL Approval:	Temperature: D; Humidity: B; Vibration: B; EMC: B; Enclosure: C (contact sales for more information)								
Electromagnetic Compatibility:	Emissions: EN61000-6-3; Immunity: EN61000-6-2; Certification: CE Marked								
Insulation Resistance:	> 100 MΩ @ 50 VDC								
Response Time 10-90%:	1 mS								
Wetted Parts:	Titanium alloy (1/4" BSP male (G1/4) and $\mbox{\%'}$ NPT male thread); ; other threads typically Titanium alloy/316L stainless steel								
Pressure Media:	All fluids compatible with Titanium alloy ( $1/4$ " BSP male ( $G1/4$ ) and $1/4$ " NPT male); other threads typically Titanium alloy/316L stainless steel								
Pressure Connection:	1/4" BSP male (G1/4); 1/4" NPT male; 1/2" BSP male (G1/2); 1/2" NPT male and 1/4" BSP female (others options available)								
Electrical Connection:	Mating socket EN175301-803 Form A (ex DIN43650) rated IP65 with PG9 cable entry (other options available)								
Net Weight:	0.2 Kg								



#### ORDER MATRIX

Output	Wires	Туре	Options	Pressure Range	Process Connection
4-20 mA	2	AGS4200			
10 mV/V	4	AGS4201			
0.514	4	AGS4202			
0-5 V	3	AGS4212			
0-10 V	4	AGS4203			
0-10 V	3	AGS4213			
Options	_	_			
DIN EN175301 plug and socket			Н		
Cable outlet 1m screened			НА		
M12 connector			НВ		
Cable outlet 1m screened IP67 protection			HC		
ATEX/IECEx certified with DIN EN175301 plus and socket			EXH		
DNV GL approval	MH				
DNV GL approval plus ATEX/IECEx certified			EXG		
Pressure Range in bar	_	_	_		
0-1 bar Vac				V001	
0-0.5 bar				00.5	
0-1 bar				0001	
0-2.5 bar				02.5	
0-6 bar				0006	
0-10 bar				0010	
0-16 bar				0016	
0-25 bar				0025	
0-100 bar		0100			
0-250 bar		0250			
0-400 bar			0400		
0-600 bar		0600			
0-1000 bar		1000			
0-1500 bar				1500	
Process Connection					
1/4" BSP male (G1/4)					АВ
1/4" NPT male					AM
Order Number Example	AGS4200H060	)ΛΔΒ			

For options not listed please contact the sales team

DISCLAIMER: We reserve the right to change specifications without prior notice. specifications without prior notice. All manufactured products are calibrated with precision calibration equipment that is traceable to national measurement standards.

Page 5 / 5