



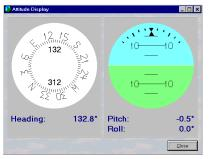


ECS eCOMPASS SERIES

Strap down Electronic Compass

FEATURES

- High Accuracy
 - Heading within 0.5° or better
 Tilt within 0.2° or better
- Wide Operating Range
 - ±42° Pitch and Roll
 - ±80° Dip angle range
 - Temperature -40° to 105°C
 - Local Hard Iron to ±1.5 Gauss
- Fast Response
 - 27.5 readings per second
 - Wake from standby in 50 msec
- Single Supply Operation
 - 6 to 45V unregulated DC or
 - 5V regulated DC
- Low Power
 - 25 mA operating
 - 10 mA sample
 - 2 mA standby
- Wide Selection of Output data
 - Heading, pitch, and roll
 - Magnetometer X, Y, and Z
 - Dip angle
 - Total, horizontal, and vertical magnetic field strength
 Horizontal X and Y magnetic field strength
- Choice of Interface
 - Full-duplex RS-232
 - Full-duplex RS-485
- In-System Configuration and Test
 - PC or laptop can be connected while unit operates in-situ
 - Perform hard and soft iron calibration
 - Monitor outputs and change user-definable settings



Attitude Display in PC Software



The ECS series represents the state-of-the-art in magnetic compassing. It combines a precision 3- axis solid-state magnetometer and a rugged 2-axis electrolytic tilt sensor to provide accurate heading and tilt measurements over a wide range of environmental conditions. The firmware and signal processing algorithms have been refined and improved over three prior generations of compasses to deliver the ultimate in performance from the available sensor data.

A key advantage of the ECS is its quick-connect, external serial interface. While the compass is inplace, and without disconnecting system wiring, a serial cable or available USB cable can be temporarily connected via the RJ12-style modular receptacle. This allows easy access during installation for calibration and tuning. It also provides a valuable diagnostic port and can be used for an auxiliary read-out when needed. In situations where a fixed installation is not desirable, the RJ12 connection can be used exclusively.

Among the host of user definable parameters is the selection of NMEA output data and update rate; operating mode as continuous or query-only; and angle data in degrees, mils, radians, or 16-bit integer (65536 counts per revolution). Compensation for both hard and soft iron influences is built-in.

Jewell Instruments offers a development kit that includes the compass, cable, and software. The ECS is covered by a full one-year replacement warranty.





SPECIFICATIONS

Heading Performance

Parameter	Value	Comments
Accuracy	± 0.5° rms	Typical, Tilt < 35° Dip < 60°
Repeatability	± 0.3°	No filter
Response time	36 msec	Minimum, no filter
Dip Angle Range	± 80°	
Tilt Range	± 42°	
Update rate	27.5 per second	

Pitch and Roll Performance

Parameter	Value	Comments
Accuracy	± 0.3°	Factory calibrated
Repeatability	± 0.20°	No filter
Range	± 42°	
Settling time	0.5 sec	No damping

Electrical

Parameter	Value Comments	
Supply Current	Below values are the same color	
	25 mA operating	typical
	10 mA sample	typical
	2 mA standby	typical
Supply Voltage (V_{DD})	Below values are the same color	
	6 – 45 Vdc unregulated	4.9 Vdc min
	5.0 Vdc regulated	

Environmental

Parameter	Value	Comments
Operating Temp	-40° to 105 °C	
Storage Temperature	-50° to 150 °C	
Humidity	0 to 90%	Non-condensing





SPECIFICATIONS

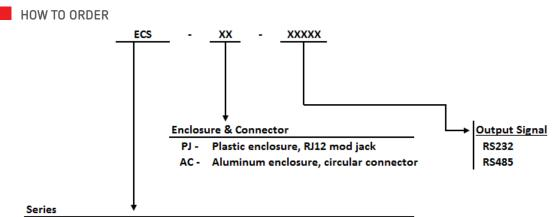
Mechanical

Enclosure Material	Plastic Enclosure (P Option): (ABS) Flame Retardant UL94 VO			
	Aluminum Enclosure (A Option): Diecast Aluminum Alloy (Type 360.1)			
PCB Size	1.8"W x 3.0"L x 0.6"H $-$ H required for tilt sensor			
PCB Mounting	4 #4 screws, 1.4" x 2.2" spacing			
Weight	Plastic Enclosure (P Option): 3.2 oz. (90.7 grams)			
	Aluminum Enclosure (A Option): 7.2 oz. (204.1 grams)			
Connectors	8 pin, single-row, 0.1" friction header			
	6 pin RJ12 modular jack			

Interface

Signal type	RS232 or RS485
Baud rate	2400, 4800, 9600, 19200, 38400 or 57600 bps
Character Format	8 data, no parity, 1 stop
Input Buffer Size	110 characters
Output Buffer Size	110 characters
Output Format	NMEA 0183 and binary
Output Data Rate	1 to 1650 sentences per minute
Operating Modes	Continuous or sample
Angle Units	Degrees, mils, radians, 16-bit integer

*Specifications subject to change without notice on account of continued product development



ECS - Electronic Compass with 3-axis magnetometer & 2-axis tilt sensor

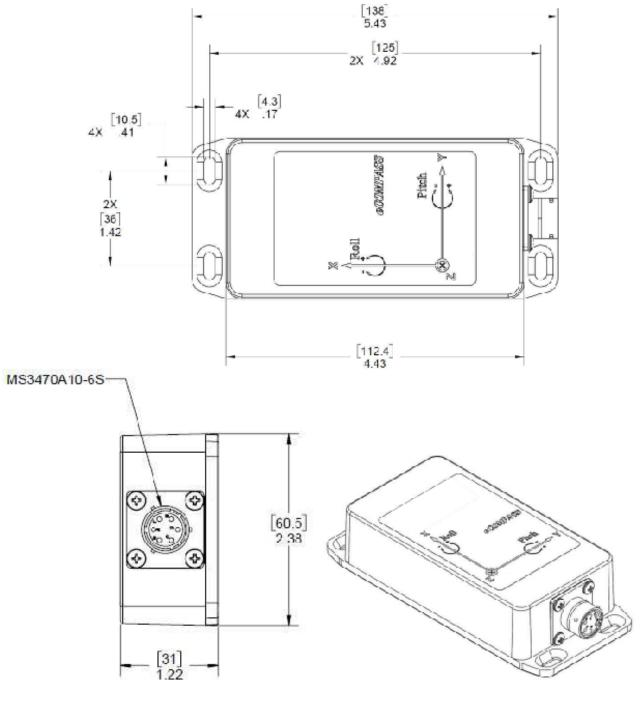
Example:

ECS-PJ-RS232

ECS Electronic Compass with 3-axis magnetometer & 2-axis tilt sensor, plastic enclosure, RJ12 mod jack & RS232 output signal







Dimensions: mm [in]

THE

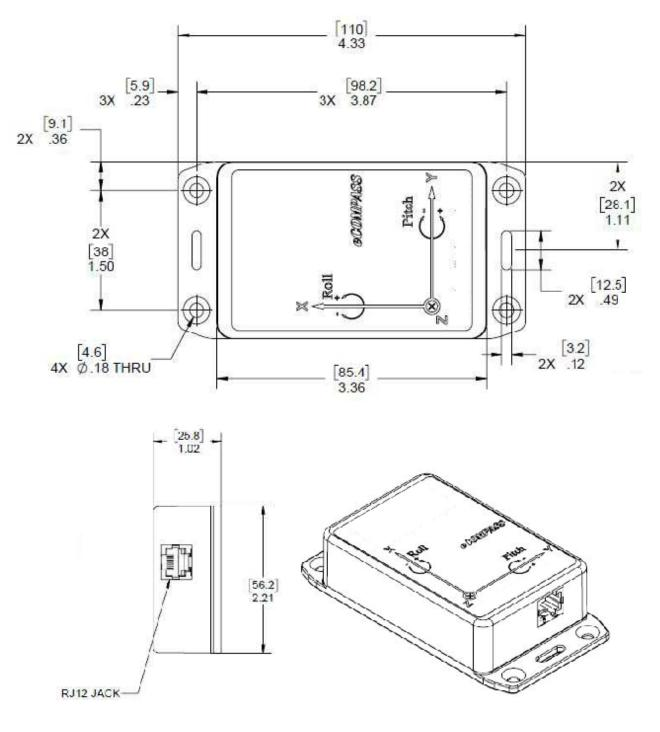
SENSORS & CONTROLS

AL





DIMENSIONS OF PLASTIC ENCLOSURE



Dimensions: in [mm]





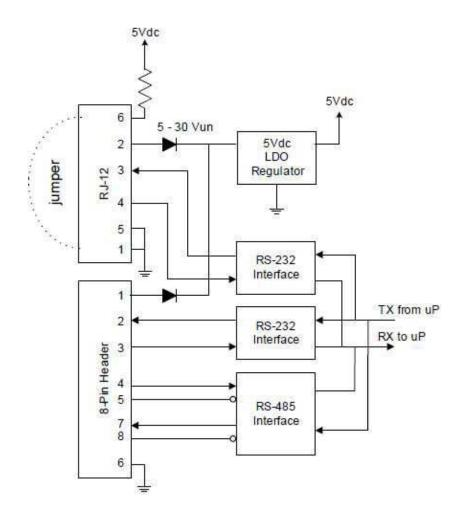
PIN OUTS

Circular Connector

J1 RJ-12 Jack Pin Out			
Pin 1	Ground		
Pin 2	Power		
Pin 3	ТХ		
Pin 4	RX		
Pin 5	Ground		
Pin 6	100K		

Mod Jack		
J2 8-Pin Header Pin Out		
Pin 1	Power	
Pin 2	RS232 TX Out	
Pin 3	RS232 RX In	
Pin 4	RS485 RX+	
Pin 5	RS485 RX-	
Pin 6	Ground	
Pin 7	RS485 TX+	
Pin 1	RS485 TX-	

INTERFACE BLOCK DIAGRAM

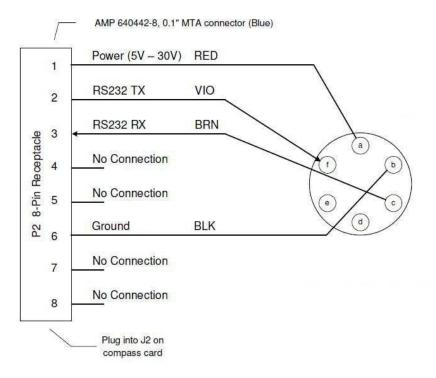




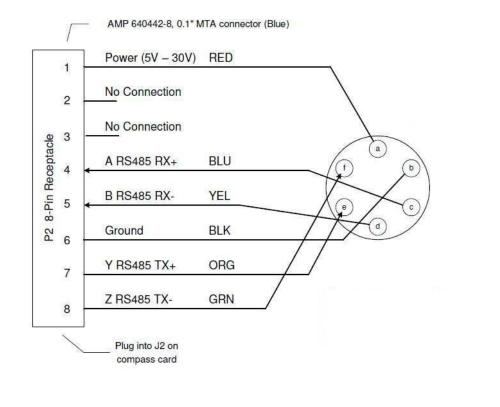


WIRING DRAWINGS

RS-232



RS-485



Page 7/7

The information provided herein is to the best of our knowledge true and accurate, it is provided for guidance only. All specifications are subject to change without prior notification. Althen – Your expert partner in Sensors & Controls | althensensors.com

Althen stands for pioneering measurement and custom sensor solutions. In addition we offer services such as calibration, design & engineering, training and renting of measurement equipment.

Germany/Austria/Switzerland	Benelux	France	Sweden	USA/Canada	Other countries
info@althen.de	sales@althen.nl	info@althensensors.fr	info@althensensors.se	info@althensensors.com	info@althensensors.com