

AUTHORIZED DISTRIBUTOR

# EPRB-3 Miniature Pressure Transducer

# **SPECIFICATIONS**

- Pressure+temperaturemeasurement
- Ranges from 3.5 to 700 bar (50 to 10,000 psi) •
- Unique pressure reference version Absolute •
- Operating temperature up to 150 °C (300 °F) •
- 0.5 to 4.5 V amplified pressure output •

**EPRB-3** is an ultra-miniature pressure transducer of 100% stainless steel welded construction. It is designed for severe environments where minimum size and light weight are required.

EPRB-3 design is constructed with an independent platinum **PT1000** probe to sense the physical media temperature.

EPRB-3 models have amplified output, either 5V<sub>DC</sub> regulated or 8-30V<sub>DC</sub> for use on vehicle, military, test equipment or on a test bench.

On request, Instruction documents can be provided to ease the selection and use of our sensors and provide helpful tips.





### **FEATURES**

- Liquid and gas media compatible • with Stainless Steel
- Miniature design (body ø12 mm)
- Pressure port M8x1 or 5/16-24 UNF ٠
- IP66 rating •

## **APPLICATIONS**

- **Motorsports** •
- Downhole Exploration
- Hydraulic Pressures •
- Transportation

ALTHEN **SENSORS & CONTROLS** 

SENSOR SOLUTIONS ///EPRB-3 en Germany/Austria/Switzerland Benelux info@althen.de

01/2018 France

Sweden

USA/Canada sales@althen.nl info@althensensors.fr info@althensensors.se info@althensensors.com info@althensensors.com



### STANDARD RANGES

RANGES(FS)		REF. PRESSURE	<b>PROOF PRESSURE</b>	BURSTPRESSURE
bar	psi	abs. (type3)	(rated pressure)	(rated pressure)
3.5	50	•	2 x FS	3 x FS
6	100	•	2 x FS	3 x FS
10	150	•	2 x FS	3 x FS
20	300	•	2 x FS	3 x FS
35	500	•	2 x FS	3 x FS
60	1K	•	2 x FS	3 x FS
100	1.5K	•	2 x FS	3 x FS
200	3K	•	2 x FS	3 x FS
350	5K	•	2 x FS	3 x FS
700	10K	•	1.5 x FS	2 x FS

# PERFORMANCE SPECIFICATIONS (typical values at temperature 23°C)

PARAMETERS	VALUES	NOTES
Supply Voltage	Version U: 8 to 32V <sub>DC</sub> Version R: 5 V <sub>DC</sub> regulated	
Max Current	< 8 mA	
Non-Repeatability	±0.05% FSO	
Combined Non-Linearity & Hysteresis	± 0.25% FSO	
Long term stability	Zero Offset = 0.1%span/year ; FSO = 0	.1%/year
Bandwidth (-3 dB)	400 Hz	
Thermal Zero Shift "TZS" in CTR	±1%FSO/50 °C ± 0.5%FSO /50 °C	Ranges ≤ 10 bar or 150 psi Ranges > 10 bar or 150 psi
Thermal Sensitivity Shift "TSS" in CTR	±0.75% /50 °C ±0.5% /50 °C	Ranges ≤ 10 bar or 150 psi Ranges > 10 bar or 150 psi
Operating Temperature Range (OTR)	-40 °C to 150 °C	
Compensated Temperature Range (CTR)	0 °C to 100 °C	
Sensitivity "FSO"	4V ± 50mV	Signal output 0.5 to 4.5V for 0 to FS
Zero Offset	0.5V ±100mV 0.5V ± 50mV	Ranges ≤ 10 bar or 150 psi Ranges > 10 bar or 150 psi
Vibration	2g (10Hz to 60Hz) and 20g (60Hz to 1	<hz)< td=""></hz)<>
Shock (1/2 sine)	50g (11 ms) and 200g (6 ms)	
Weight (without cable)	15g + 23g per meter of cable	
Temperature sensor RTD	1000 ohms Platinum DIN EN 60751	63% response time : 3 sec. max.
Ingress Protection	IP66	

#### **CE** compliance

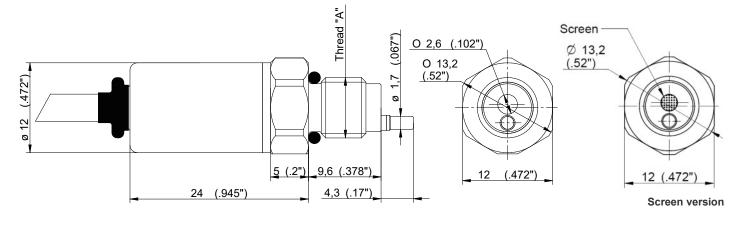
EN55022 Emissions Class A & B IEC61000-4-2 Electrostatic Discharge Immunity (1kV contact) IEC61000-4-3 EM Field Immunity (3V/m) IEC61000-4-4 Electrical Fast Transient Immunity (1kV)



Sweden



# **DIMENSIONS**



#### PHYSICAL (SEE BLOCK DIAGRAM)

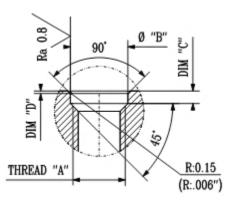
MODEL	THREAD "A"	O-RING SUPPLIED	INSTALLATIONTORQUE
S	M8X1	Ø6.07x1.78 FKM Fluoroelastomer	2.5 Nm (5 Nm max.)
Q	5/16-24 UNF-2A	Ø6.07x1.78 FKM Fluoroelastomer	2.5 Nm (5 Nm max.)

## **INSTALLATION & CONNECTION**

#### RECOMMENDED MOUNTED PORT

Thread "A"	Dim. "B"	Dim. "C"	Dim. "D"
M8x1	8.8 mm	1.9 mm	0.4 mm
5/16-24 UNF-2A	0.35"	0.075"	0.015"

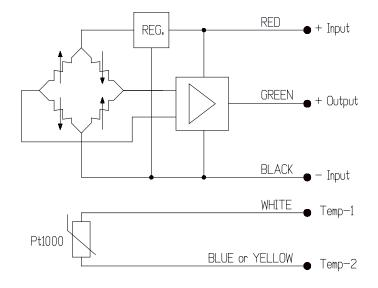
Tolerances on dimensions =  $\pm 0.05$  mm (0.002")





Standard: 1 meter of unshielded cable 5 x AWG26

Option SCOOM: shielded cable 5 x AWG24 (Replace "00" with total length in meter; The shield is connected to sensor's body)



ALTHEN **SENSORS & CONTROLS** 

SENSOR SOLUTIONS ///EPRB-3\_en Germany/Austria/Switzerland info@althen.de

01/2018 France

Benelux sales@althen.nl

Sweden

info@althensensors.fr info@althensensors.se

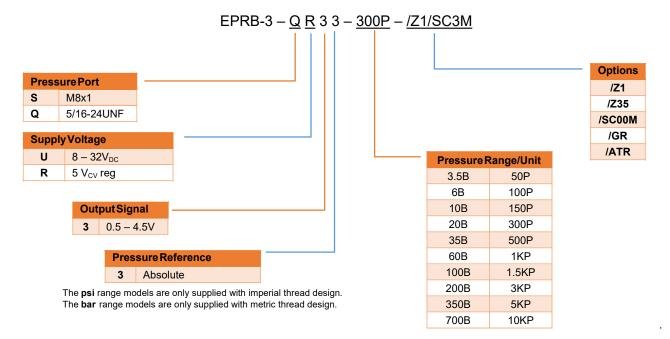
info@althensensors.com info@althensensors.com



## **OPTIONS & ACCESSORIES**

OPTIONS	CODES	DESCRIPTIONS
Compensated Temperature Ranges	Z1 Z35	-20°C to 40°C +20°C to 120°C
Shielded cable	SC00M	Replace "00" with total length in meters (SC1M ; SC3M ; SC5M)
Screen	GR	Screen version (see dimension page 3)
Acceptance Test Report	ATR	ATR for a complete Acceptance Test Report provided with transducer

# **ORDERING INFORMATION**



The information given herein, including drawings, illustrations and schematics which are intended for illustration purposes only, is believed to be reliable. However, TE Connectivity makes no warranties as to its accuracy or completeness and disclaims any liability in connection with its use. TE Connectivity's obligations shall only be as set forth in TE Connectivity's Standard Terms and Conditions of Sale for this product and in no case will TE Connectivity be liable for any incidental, indirect or consequential damages arising out of the sale, resale, use or misuse of the product. Users of TE Connectivity products should make their own evaluation to determine the suitability of each such product for the specific application.



SENSOR SOLUTIONS ///EPRB-3\_en Germany/Austria/Switzerland Benelux info@althen.de

#### 01/2018

France sales@althen.nl info@althensensors.fr info@althensensors.se info@althensensors.com info@althensensors.com

Sweden

USA/Canada