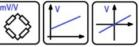


AUTHORIZED DISTRIBUTOR







FEATURES

- Measures force & torque simultaneously
- Up to 6 components load cell
- Multiple and custom designs available
- Integrated amplifier optional
- Minimal Cross Effects

APPLICATIONS

- Mechanical linkage
- Structure testing
- Crash testing
- Automotive testing
- Industrial test benches

FN7325

Multiaxial Load Cell

SPECIFICATIONS

- 6-Components Load Cell
- Force range from 5 kN to 250 kN (1 klbf to 50 klbf)
- Measures force in three directions X, Y, Z
- Measures torque in three directions Mx, My, Mz
- **Minimal Cross Effects**

The multiaxial FN7325 measures force from 0-5 kN to 0-250 kN along three axes as well as the corresponding torque from 0-200 Nm to 0-7000 Nm. The **FN7325** is simple to use and install and in many diverse applications circumvents the necessity of employing multiple single-axes units.

The **FN7325** is a multiaxial sensors based on strain gages technology assembled in Wheatstone full bridges. Each sensor is able to measure up to 6 channels Fx, Fy, Fz, Mx, My & Mz which can be selected by customer, as example FN7325-M6-ZLM corresponds to a 3 channels (Fz, Mx & My) with a M6 sensor design.

Multiple designs and options can be adapted to this sensor such as integrated amplifier (A1 or A2) or separated connectors or cable outputs. Its interfaces can also be modified to fit customer's specifications.

With many years of experience as a designer and manufacturer of sensors, TE CONNECTIVITY often works with customers to design or customize sensors for specific uses and testing environments.

On request, Instruction documents can be provided to ease the selection and use of our sensors and provide helpful tips.

STANDARD RANGES (FS)

Model	FN7325-M6	FN7325-M8	FN7325-M10	FN7325-M12	FN7325-M16
Force X/Y in N	5k	15k	30k	60k	100k
[in lbf]	[1k]	[3k]	[6k]	[12k]	[20k]
Force Z in N	15k	30k	50k	100k	250k
[in lbf]	[3k]	[6k]	[10k]	[20k]	[50k]
Torque X/Y/Z in N.m	200	600	1.2k	2.8k	7k
[in lbf.ft]	[145]	[440]	[885]	[2 065]	[5 160]

PERFORMANCE SPECIFICATIONS (typical values at temperature 23±3°C)

Parameters				
Operating Temperature Range (OTR)	-20 to 80° C [-4 to 176° F]			
Compensated Temperature Range (CTR)	0 to 60° C (32 to 140° F)			
Thermal Zero Shift in CTR	< 2% F.S. / 50° C [100° F]			
Thermal Sensitivity Shift in CTR	< 2% of reading / 50° C [100° F]			
Over-Range				
Without Damage	1.2 x F.S.			
Accuracy				
Combined non-linearity and hysteresis	±1% F.S.			
Cross effects	3% F.S. (5% max.)			

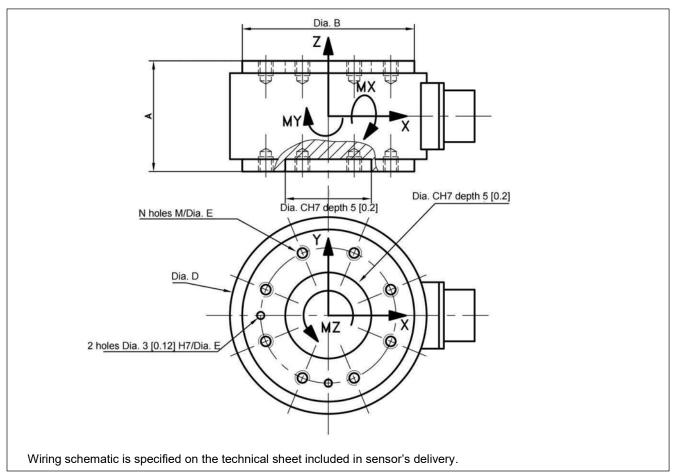
Electrical Characteristics

Model	FN7325 ¹	FN7325-A1	FN7325-A2
Supply Voltage	1 to 10 Vdc regulated	10 to 30 Vdc	±15 Vdc (±12 to ±18Vdc)
Sensitivity "FSO" per channel ⁶	±10 to 15 mV/V	±2V ±0.2V	±5 V ±0.25V
Zero Offset ⁶	±10mV	2.5 V ±0.2V	0 V ±0.25V
Insulation under 50Vdc	≥100MΩ	•	•

Notes

- 1. Sensors are calibrated with 10Vdc power supply as standard.
- 2. Standard electrical Termination: Connector output with mating plug included in delivery
- 3. Wiring schematic depends on the sensor and number of channels
- 4. Materials: Body in stainless steel cover in aluminium alloy
- 5. Protection index: IP50
- 6. Other signal output on request
- 7. CE conformance according to EN 61010-1, EN 50081-1, EN 50082-1

DIMENSIONS (IN METRIC AND IMPERIAL)



Dimensions in mm [inch]

Model	FN7325-M6	FN7325-M8	FN7325-M10	FN7325-M12	FN7325-M16
Force X/Y in N	5k	15k	30k	60k	100k
[in lbf]	[1k]	[3k]	[6k]	[12k]	[20k]
Force Z in N	15k	30k	50k	100k	250k
[in lbf]	[3k]	[6k]	[10k]	[20k]	[50k]
Torque X/Y/Z	200	600	1.2k	2.8k	7k
in N.m [in lbf.ft]	[145]	[440]	[885]	[2 065]	[5 160]
А	50	55	65	75	90
	[1.97]	[2.17]	[2.56]	[2.95]	[3.54]
В	70	88	114	148	190
	[2.76]	[3.46]	[4.49]	[5.83]	[7.48]
С	35	40	50	65	90
	[1.38]	[1.57]	[1.97]	[2.56]	[3.54]
D	80	98	124	158	200
	[3.15]	[3.86]	[4.88]	[6.22]	[7.87]
N	8 x M6/Ø55	8 x M8/ Ø70	8 x M10/Ø95	12 x M12/Ø125	12 x M16/Ø150
	[2.17]	[2.76]	[3.74]	[4.92]	[5.91]

SENSOR SOLUTIONS /// FN7325_en

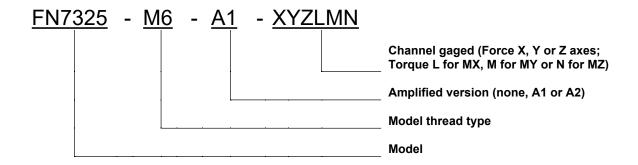
OPTIONS

A1: Amplified Tension output with unipolar power supply

A2: Amplified Tension output with bipolar power supply

V00: Non-standard power supply calibration, replace "00" with value in Volt (standard 10Vdc, unamplified sensor only)

ORDERING INFO



SUPPLIED ACCESSOIRES (CONNECTOR VERSION)

EFMX-12M: 12CTS mating plug Jaeger 530-502-006 with clamp 630-135-006 up to 3 axes XYZ or with A1 option

EFMX-27HD: 27CTS mating plug Jaeger 762-227-006 with clamp 769-227-006 above 3 axes XYZLMN or with A2 option

The information given herein, including drawings, illustrations and schematics which are intended for illustration purposes only, is believed to be reliable. However, TE Connectivity makes no warranties as to its accuracy or completeness and disclaims any liability in connection with its use. TE Connectivity's obligations shall only be as set forth in TE Connectivity's Standard Terms and Conditions of Sale for this product and in no case will TE Connectivity be liable for any incidental, indirect or consequential damages arising out of the sale, resale, use or misuse of the product. Users of TE Connectivity products should make their own evaluation to determine the suitability of each such product for the specific application.

SENSOR SOLUTIONS /// FN7325 en

France