

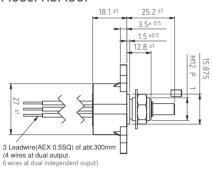


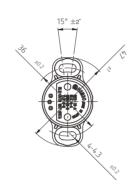


HSM30 · HSM30F

Standard dimensions

Model HSM30F



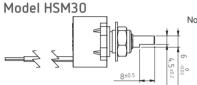








Model HSM30



Note:1) The drawings show the position of shaft flatted at the ratio value of 50%

- 2) 1 pc.each of inner teeth washer and hex nut are attached.
- 3) Please duly note that inner construction may burn out when applying the voltage to the wrong terminals except

Note: The difference between HSM30F and HSM30 is with or without flange only. The following performances are the same.

General Specifications

Single output: Approx. 16mA **Current Consumption**

Dual output: Approx. 32mA

Independent Linearity Tolerance ±0.5%FS(FS=360°)

Mechanical Rotating Angle 360°(Endless) 360°(Endless) **Effective Electrical Angle** 5V±10%D.C. **Applied Voltage**

 $10k\Omega min$ Load resistance

10%±3% ~90%±3% Vin **Effective Output** Within ±0.3%Vout/FS **Output Temperature Characteristics**

- 40 ~+120°C **Operating Temperature Range**

- 40 ~+120°C Storage Temperature Range

Mass Approx. 45g(HSM30F)

Rotating Torque Within 5mN•m(Below 50gf•cm)



Environmental specifications

Thermal Shock 5 cycles -50°C~+125°C **Exposure at Low Temperature** 24 hours at -50°C **Exposure at High Temperature** 1.000 hours at +125°C

10 to 2,000Hz 196m/s 12 hours Vibration

Shock 980m/s2 6ms(18 times)

Rotational Life Expectancy Approx. 50,000,000 shaft revolutions **EMS Tolerance** 100V/m(80MHz~1GHz 1KHz

80% Amplitude Modulation)

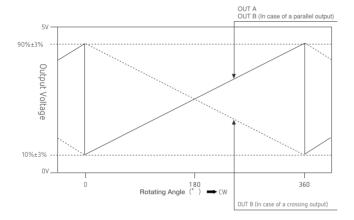
ESD Tolerance ±8kV contact discharge

/±15kV aerial discharge

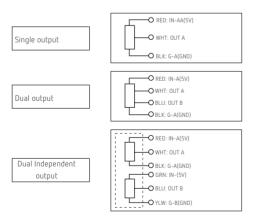
Note: Rotational Life Expectancy may differ from the specificat

depending on status of use.

Output characteristics



Terminal Connection Diagram



Special specifications available

Special effective electrical angle(90°,180°,270° - arbitrary angles), Special machining on the shaft, Special output (Cross, parallel, Dual independent output)

Page 2/2